

# VT Chelsea Managed Cautious Growth

March 2021





The Chelsea research team (L to R): James Yardley, Senior Research Analyst; Darius McDermott, Managing Director; Juliet Schooling Latter, Research Director; Ryan Lightfoot-Brown, Senior Research Analyst

### **Fund information**

Launch date	5 <sup>th</sup> June 2017	
Size	£10.87m	
Number of holdings	30	
Share class & ISIN	VT Chelsea Managed Cautious Growth A Acc GB00BF0NMV81	
Share class & ISIN	VT Chelsea Managed Cautious Growth A Inc GB00BF0NMW98	
Indicated yield	2.04%	
Income distribution	Half yearly <sup>††</sup>	
Initial charge	0%	
Ongoing charges figure	1.18%	
Payment dates <sup>††</sup>	31st August, 28th February	

# **Top 10 holdings**

Man GLG UK Absolute Value	6.66%
Fundsmith Equity	6.34%
<b>Liontrust Special Situations</b>	5.38%
Fidelity Global Dividend	5.20%
JOHCM Global Opportunities	4.56%
Jupiter UK Special Situations	4.25%
Vontobel TwentyFour Absolute Return Credit	3.86%
Merian UK Specialist Equity	3.49%
Merian Gold & Silver	3.47%
PRS Reit PLC	3.43%

#### **VT Chelsea Managed Cautious Growth**

aims to produce capital growth over the long term, but with lower volatility than global equities<sup>†</sup>. The fund has a target weighting of between 40% and 50% in UK and overseas equities, although it may

Fund commentary\* The fund rose 3.50% during the three-month period, strongly outperforming the IA Mixed Investment 20-60% Shares sector which rose 1.51%.

It was another strong period for equity markets as market sentiment was boosted by the vaccine roll outs. The big story has been the resurgence of value stocks which have finally started to outperform growth. This began with the vaccine announcements in November and has continued into the new year. The prices of many commodities have soared on the expectation of stronger global economic growth. Higher growth and inflation expectations have pushed up yields on government bonds. These factors have caused investors to dump expensive growth names and rotate into cheaper unloved value names, such as banks, oil producers and miners, which can benefit from a recovery.

As a result, our value funds, such as Ninety One Global Special Situations and Jupiter Special Situations were amongst our best performers in the period. Another strong performer was PRS REIT, a relatively new addition. The trust funds the also invest in other assets including bonds, property, gold and targeted absolute return strategies. Exposure to assets will typically be via open-ended funds, investment trusts and exchange traded funds.

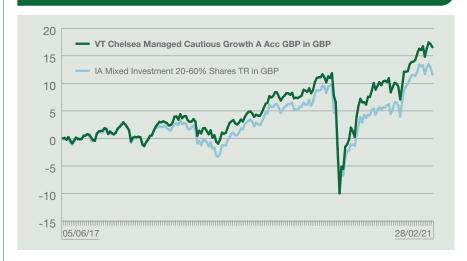
building of affordable family houses and then rents them out. It's helping to solve the UK's chronic housing supply problem. Despite the strength of UK house prices last year, the trust had sold off, and was trading a large discount.

By far the best performer was Chrysalis investment trust which rose another 33% and has now more than doubled in value since we invested in the IPO at the end of 2018. The trust targets established, fast-growing private companies before they IPO and come to the public markets. A number of the trust's underlying holdings were recently revalued substantially higher.

Bonds did badly in the period and our worst performers were bond funds and trusts such as Artemis Corporate Bond, Bio Pharma Credit, GCP Infrastructure Investments trust and Allianz Strategic bond. However, our underweight to bonds was a big positive in terms of relative performance.

Looking forward we think that a lot of money from the new US stimulus cheques is likely to end up in the stock market and this should be a strong positive technical factor in the short term.

### Performance since launch (%)\*



#### **Cumulative performance**

	1 year	3 years	5 years	Since launch
Fund (%)	8.15	15.69	-	16.55
IA Sector (%)	6.51	10.97	-	11.61

### Calendar year performance

		YTD	2020	2019	2018
	Fund (%)	0.99	4.00	11.47	-2.51
	IA Sector (%)	-0.42	3.51	11.84	-5.10

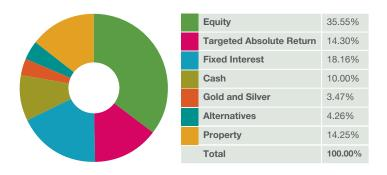
Past performance is not a reliable guide to future returns. \*FE Fund Info 30/11/2020-28/02/2021 VT Chelsea Managed Cautious Growth vs IA Mixed Investment 20-60% Shares total return in sterling and FE Fund Info 30/11/2020-28/02/2021 total return in sterling. \*\*FE Fund Info 05/06/2017-28/02/2021 VT Chelsea Managed Cautious Growth vs IA Mixed Investment 20-60% Shares total return in sterling.

<sup>†</sup>Long term is 5+ years.

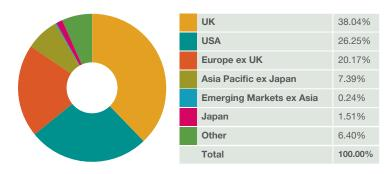
<sup>†\*</sup>Investors may receive payment later, depending upon platform.

## **Asset allocation (%)**

## Geographical equity allocation (%)



Data correct as at  $28^{\text{th}}$  February 2021. Figures may not add up to 100% due to rounding.



Data correct as at 28th February 2021. Figures may not add up to 100% due to rounding.



# Why invest in VT Chelsea Managed Funds?

- ✓ An easy portfolio. Invest in a range of assets globally with a single buy
- Chelsea's experienced research team looking after your investments
- ✓ Your portfolio will be adapted to take account of the prevailing market and economic climate
- ✓ You'll get exposure to some investments unearthed by our research team that might normally be hard for individual investors to buy
- ✓ We'll try to access the underlying funds in the cheapest way possible, including some share classes not available to individual investors

#### Find out more



Visit chelseafs.co.uk



Call us on 020 7384 7300



Post a completed application form



#### Important notice

Chelsea Financial Services is authorised and regulated by the Financial Conduct Authority and offers an execution-only service. Past performance is not a reliable guide to future returns. The value of investments and income can fall as well as rise, so you could get back less than you invest. Chelsea do not provide investment advice so if you are unsure about the suitability of any investment you should seek advice. For full terms and conditions, visit www.chelseafs.co.uk.

All performance data is sourced from FE Fund Info. Every effort is made to ensure the accuracy of any information provided but no assurances or warranties are given. Some performance differences between the fund and the sector average may arise because the fund performance is calculated at a different valuation point from the IA Sector.

The VT Chelsea Managed Funds are for investors who prefer to make their own investment decisions, without personal advice.

Valu-Trac is the authorised corporate director (ACD) and investment manager of the VT Chelsea Managed Funds. Valu-Trac is authorised and regulated by the Financial Conduct Authority (FCA). Valu-Trac's FCA registration is 145168. Chelsea Financial Services is the investment adviser for the VT Chelsea Managed Funds.

Chelsea Financial Services, St James' Hall, Moore Park Road. London SW6 2JS