


Amati AIM VCT plc Investor Guide

to Prospectus Offer 2019/20 & 2020/21 for Subscription of New Shares

Over-allotment facility seeking to raise a further £20 million

Tax year 2020/21



"Amati AIM VCT aims to make long term investments in innovative businesses which have the potential to become successful AIM-quoted growth companies".

INVESTMENT
WEEK

INVESTMENT
COMPANY OF THE
YEAR AWARDS 2019

WINNER
VCTs

TAX EFFICIENCY AWARDS 2019/20 WINNER VCTs - BEST AIM-BASED

Important Notice

This leaflet constitutes a financial promotion pursuant to the Financial Services and Markets Act 2000, and has been approved by and is issued by Amati Global Investors Limited ("Amati" or "The Manager"). It is not for publication or distribution to persons outside the United Kingdom. It is not an offer or invitation to apply for shares in Amati AIM VCT plc.

Applications for shares must be made solely on the basis of a thorough consideration of the information contained in the Amati AIM VCT plc Prospectus dated 31 October 2019 (the "Prospectus") as a whole by the investor. An investment in the Amati AIM VCT plc is suitable only for investors who are capable of evaluating the risk and merits of such investment and who have sufficient resources to bear any loss which might result from such investment. The value of investments may go up as well as down and you may not get back the full amount of your investment. Investors should check their eligibility for income tax relief with a professional adviser. Rates and conditions of tax relief are subject to change. Changes in legislation in respect of VCTs in general, and qualifying investments in particular, may adversely affect Amati AIM VCT plc's ability to meet its objectives and/or reduce the level of returns which would otherwise have been achieved. The information in this leaflet is intended as a summary only of information contained in the Prospectus

The Manager

Amati Global Investors (AGI) is an independent specialist fund management business with £600m assets under management and based in Edinburgh. It focuses on UK small and mid-sized companies, with a universe ranging from fully listed constituents of the FTSE Mid 250 and FTSE Small Cap indices, to stocks quoted on the Alternative Investment Market ("AIM"). The fund management team is made up of Dr Paul Jourdan, David Stevenson & Anna Macdonald (supported by analyst Dr Gareth Blades) and collectively they manage all Amati funds with a combined experience of over 65 years in smaller company investments.

The Investment Manager recognises that managing investments on behalf of clients involves taking into account a wide set of responsibilities in addition to seeking to maximise financial returns for investors. Industry practice in this area has been evolving rapidly and AGI has been an active participant in seeking to define and strengthen its principles accordingly. This involves both integrating ESG considerations into the Investment Manager's investment decision-making process as a matter of course, and also signing up to major external bodies who are leading influencers in the formation of industry best practice. The following is an outline of the kinds of ESG considerations that the Investment Manager will take into account as part of its investment process.

Environmental – examining issues arising from supply chains, climate change and contamination. The Investment Manager looks for management teams who are aware of the issues and are proactive in responding to them.

Social – seeking to avoid unequivocal social negatives, such as profiting from addiction or forced labour and to support positive impacts which will more likely find support from customers and see rising demand.

Governance – examining and, where appropriate, engaging with companies on board membership, remuneration, conflicts of interest such as related party transactions, and business leadership and culture.

Human Rights – adopting and advocating a Clean Trade approach, which means avoiding companies that tacitly support the most oppressive regimes and engaging positively with those that uphold Article 1 of the International Covenants on Civil and Political Rights, particularly in relation to the extraction of natural resources.

In terms of external validation and support, AGI is a Tier 1 signatory to the UK Stewardship Code, which aims to enhance the quality of engagement between investors and companies to help improve long-term risk-adjusted returns to shareholders. AGI is also a signatory to the UN-supported Principles for Responsible Investment (PRI), which works to support its international network of signatories in incorporating ESG factors into their investment and ownership decisions. The PRI acts in the long-term interests of its signatories, of the financial markets and economies in which they operate and ultimately of the environment and society as a whole.

Signatory of:







Investment Team



Dr Paul Jourdan CEO/Fund Manager



David StevensonDirector/Fund
Manager



Anna MacdonaldFund Manager



Dr Gareth Blades Analyst



Iain Whiteford Investment Administrator

Sales Team



Rachel Le Derf Head of Sales (Scotland & NI)



Colin Thomson
Sales Director
(North & Midlands)



Jonathan Woolley Sales Director (London & South)



Samantha Dalby Investor Relations Manager



Hamish Galt Investor Relations Administrator

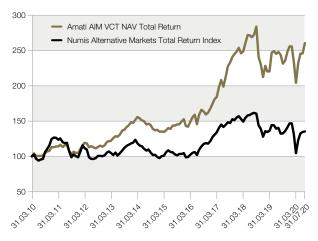
Key Benefits/Reasons to Invest

- subscribers for New Shares benefit from the strength and depth of the maturing portfolio of investee companies built up over many years which largely determine the ability to pay dividends for which new investees immediately qualify
- the Manager has a strong track record of being able to identify the most promising early-stage growth companies on AIM and has been recognised through numerous industry awards over recent years for UK smaller company investment
- the Non-Qualifying element of the Company's portfolio is held in a single investment, TB Amati UK Smaller Companies Fund (for which management fees are rebated to the Company), which means that the cash surplus to short term requirements can be productively employed through investment in small and mid-sized UK companies in a portfolio managed by the Manager
- the dividend policy of the Company is to pay tax free dividends twice a year. Dividends in recent years have represented 5% to 6% of year end NAV (equivalent to 6.9% to 8.3% tax free yield after and taking into account the full 30% initial income tax relief available to subscribers, and adjusting for the maximum up-front costs of 3%)
- the Company maintains a share buyback programme which, subject to the availability of distributable reserves and the Company's cash requirements, provides liquidity for Shareholders who wish to sell their Shares
- the Manager brings together an award winning team of highly experienced investment professionals focusing on smaller companies listed on AIM and the Main Market of the London Stock Exchange. The Amati fund managers and staff, and the VCT Board Directors, have significant shareholdings in the Company, aligning their interests with the interests of Shareholders

Dividend Reinvestment Option

Amati AlM VCT operates a scheme whereby dividends can be automatically reinvested in new shares, which will themselves attract 30% income tax relief (if held for five years) as well as tax free dividends, and which will not be subject to capital gains tax (subject to an investment limit of £200,000 in any tax year). For dividend history, please <u>click here</u>.

Amati AIM VCT Performance (From Change of Manager)*



On 25 March 2010 Amati Global Investors was appointed as Manager of ViCTory VCT. On 8 November 2011 Invesco Perpetual AIM VCT merged with ViCTory VCT and the name was changed to Amati VCT 2. On 4 May 2018 the Company merged with Amati VCT and the name was changed to Amati AIM VCT.

Past performance is not a reliable indicator to future performance.

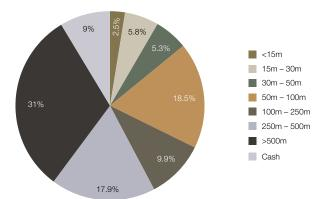
Source: Amati Global Investors I to and Numis Securities I to at 31. July 2020

Amati AIM VCT – cumulative performance (as at 31 July 2020)

	Fund	Benchmark	
Time Period	Return*	Return**	
3m	12.23%	10.09%	
6m	1.90%	-7.65%	
YTD	1.86%	-7.71%	
1yr	5.20%	-3.52%	
2yr	-3.04%	-15.67%	
3yr	22.73%	-6.45%	
5y	81.56%	28.03%	
Since change of manager	156.27%	34.92%	

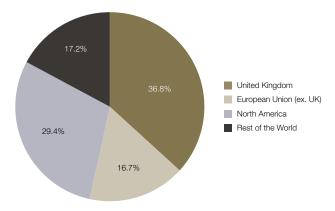
^{*} NAV Total Return, uses NAV per share, net of fees, assuming dividends are re-invested on the ex-dividend date, excluding tax reliefs and up-front costs.

Market Capitalisation of Qualifying Investments (£m)



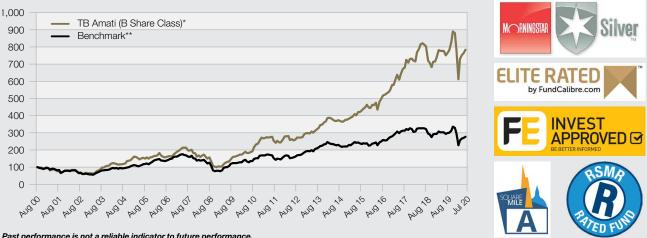
Source: Amati Global Investors at 31 July 2020

Geographic Exposure of Qualifying Investments



^{**} Numis Alternative Markets Total Return Index.

TB Amati UK Smaller Companies Fund (Amati AlM VCT's non qualifying investment)



Past performance is not a reliable indicator to future performance.

- TB Amati UK Smaller Companies Fund, Total Return, since Paul Jourdan take-on of predecessor fund (31 August 2000). See Key Information Document p.2. ** Numis Smaller Companies Index (plus AIM, excluding Investment Companies), Total Return. The stocks comprising the index are aligned with the Fund's objectives, and on that basis the
- index is considered an appropriate performance comparator for the Fund. Please note the Fund is not constrained by or managed to the index. Source: Amati Global Investors Ltd, T Bailey Fund Services Ltd and Numis Securities Ltd.
- TB Amati currently represents 7.4% of the Amati AIM VCT portfolio
- Diversified exposure to 79 AIM, Small and Mid cap holdings
- Weighted average market cap of £915m
- TB Amati fund has returned +110% since initial VCT investment made in December 2014
- Fund Size: £426m
- Long track record Dr Paul Jourdan has been managing the fund for 20 years since August 2000
- The fund is multi award winning view Amati Awards here
- Ratings: Morningstar Silver Analyst Rating & 5 Star Rating; FE Approved List; Square Mile A Fund rating; FundCalibre Elite rating; RSMR fund rating; Citywire AAA & Platinum Group rating. Source: Amati Global Investors as at 31 July 2020

TB Amati – cumulative performance (as at 31 July 2020)

	Fund Return* %	Benchmark	Average Sector	Quartile
		Return** %	Return*** %	Ranking
3 mths	7.47	7.75	5.19	2
6 mths	-11.03	-16.18	-16.31	1
1 yr	0.89	-8.74	-5.95	2
3 yrs	22.32	-10.18	0.3	1
5 yrs	86.16	12.71	30.14	1
10 yrs	319.11	104.04	175.01	1

Total Return, after all charges, net of UK tax (B Share Class)

Risk warnings – please see Risk Factors on pages 8 and 9 of the Prospectus

The value of your investment and the income from it can go down as well as up and you may not get back the amount invested, even allowing for the tax reliefs. An investment in Amati AIM VCT plc may not be suitable for your circumstances and you should seek professional advice before investing. Past performance should not be taken as a guide to future performance. New legislation in relation to VCTs has been introduced frequently over the last few years, the most recent of which imposes stricter limits on the nature and extent of investments made by VCTs, which in turn could impact on the tax-advantaged status of the shareholdings of individual investors and reduce returns to shareholders. Amati AIM VCT plc shares, although listed, may be difficult to sell. Although Amati AIM VCT plc has consistently bought back shares in the market over the last five years, this may not be the case in the future. An investment in Amati AlM VCT plc should be regarded as a long term investment. Shareholders must retain their shares for five years to retain their initial income tax relief. Many of the investments made by Amati AIM VCT plc will be in companies whose securities have limited liquidity and which may therefore be difficult to realise. Investments in such companies are substantially riskier than those in larger companies. If Amati AlM VCT plc loses its HMRC approval, tax reliefs previously obtained may be lost. The levels of charges for VCTs are generally higher than for unit trusts and open ended investment companies.

The foregoing is only a summary and more details are set out on pages 8 and 9 of the Prospectus.

^{**} Numis Smaller Companies Index (plus AIM, excluding Investment Companies), Total Return.

^{***} IA UK Smaller Companies Sector, Total Return. Source: Amati Global Investors Ltd, T Bailey Fund Services Ltd and Numis Securities Ltd.

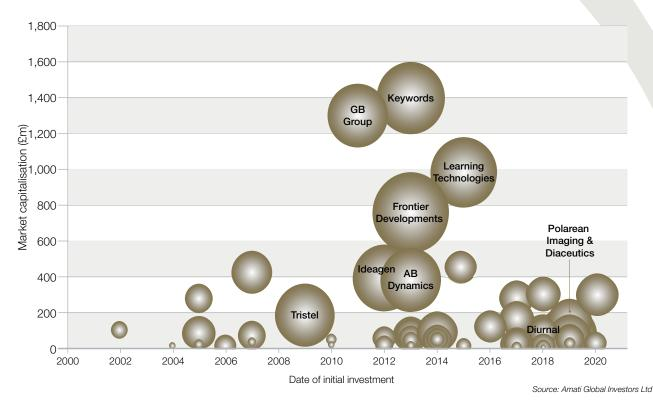
Top Qualifying Investments (at 31 July 2020)

The weighted average market capitalisation of the qualifying portfolio is currently £427m.

Notable features of the top ten Qualifying investments are as follows:

- 5 out of top 10 holdings are dividend paying and 8 out of 10 holdings are profitable
- The top ten qualifying holdings represent approximately 47.5% of the value of the portfolio providing a strong set of core holdings
- Four of the top ten qualifying holdings have market capitalisations in excess of £500m
- The unweighted average holding period of these investments thus far is 6.3 years
- The unweighted average return including realisations since acquisition by the VCT is 770%

Significance of Top 10 Qualifying Holdings (at 31 July 2020):



The portfolio of qualifying investments in the VCT as at 31 July 2020 is analysed by date of initial investment and market capitalisation. The size of the circles represents the relative size of the holdings in the portfolio by value. The top ten holdings are labelled.

Top 10 Qualifying Holdings

	Year of First Investment	Total investment	Total realisations to date	Current Value	Investment Return* (%)
Frontier Developments	2013	£1.3m	£5.4m	£12.1m	1,296%
Keywords Studios	2013	£0.9m	£3.6m	£9.7m	1,339%
Learning Technologies Group	2015	£1.6m	£1.0m	£9.1m	525%
Ideagen	2012	£1.2m	£0.3m	£8.2m	602%
Polarean Imaging	2018	£3.9m	_	£7.8m	99%
AB Dynamics	2013	£0.6m	£4.4m	£7.6m	1,822%
GB Group	2011	£0.5m	_	£7.5m	1,559%
Tristel	2005	£2.0m	£0.8m	£7.4m	314%
Diurnal Group	2018	£4.2m	_	£4.3m	1%
Diaceutics	2019	£1.6m	_	£3.7m	137%

^{*} excluding dividends

^{**} including conversion of convertible loans Source: Amati Global Investors Ltd at 31 July 2020

Tax Benefits

- 30% UK income tax relief on new VCT share issues
- Tax free dividends
- No capital gains tax

However....

- You must remain invested for 5 years to retain the tax relief
- £200k limit on investment in any one tax year (which includes secondary shares bought on the market and shares issued under the Dividend Reinvestment Scheme)



If you are considering applying for this Offer, you should read the Prospectus which contains the full terms and conditions and the subscription form. It is recommended that you seek professional advice.

The Prospectus is available from fund platforms, financial intermediaries or can be downloaded from here.

To request a hard copy of the prospectus or if you have any queries on the offer or application process, please contact our investor line on 0131 503 9115.

Online Applications

Subscriptions to the offer can now also be made online. Please either contact our investor line on 0131 503 9115 for more information or visit: www.amatioffer.com

M THE SMALL CAP AWARDS

WINNER

VCT Manager of the Year

Receiving Agent

Share Registrars Ltd
The Courtyard, 17 West Street,
Farnham, Surrey GU9 7DR
Tel: 01252 821390

Email: AmatiOffer@shareregistrars.uk.com

Offer Costs

Existing Shareholders and for subscriptions through a financial intermediary 1%

For other subscribers 3%

The costs are applied by way of the subscription price of the shares purchased. The share price will be the Net Asset Value (NAV) per share divided by 0.99 in the case of 1% charge and 0.97 in the case of 3% charge.

Minimum Subscription

In each tax year: £4,000 (and thereafter in multiples of £500)

Trail Commission

Annual trail commission of 0.375% per annum (limited to 5 years) is available to authorised execution-only, off platform intermediaries, and will be paid by the Manager. (trail commission is not available to intermediaries acting in an advisory capacity nor fund platforms).

Fees

Ongoing Charges Figure

2.1% of net assets (including Annual Management Fee of 1.75%)

Annual cap on running costs 3.5% of net assets

No Performance Fees

Adviser Charging

Fees for initial advice can be facilitated through the application process.

Structure of Fundraising

The Directors announced on 29 April 2020 that £25m had been raised under the Offer. Having considered the current rate of investment activity the Offer has now re-opened and is seeking to raise a further £20m under the over-allotment facility.

Timetable

2020/2021 Opens 14 August 2020

Closes 12 Noon on 16 October 2020 (or before if capacity reached)

The first allotment will be on or around 14 September 2020 and thereafter on a regular basis or at the discretion of the Board.

VCT Seminars

Due to COVID-19 unfortunately we were not able to host our Annual Investor event and regional seminars, however we do have a number of videos from the Fund Managers and a selection of our portfolio companies which you may find of interest. To view click here: *Investor Updates and Portfolio Company Interviews*.

Contact Us

Investor Enquiries: 0131 503 9115

Intermediary Enquiries:

Rachel Le Derf (Scotland & NI) 0131 503 9104; Colin Thomson (North & Midlands) 0131 503 9118; Jonathan Woolley (London & South) 0131 503 9112

